HIGH-FREQ ALUMINUM ELECTROLYTIC

HD SERIES

SUBMINIATURE (Radial Lead, Horizontal Deflection)

The NTE HD series of aluminum electrolytic non–polarized capacitors are designed specifically for horizontal deflection current correction where high frequency and high ripple current occur.

RATINGS

Capacitance Range: 1.0μf to 10μf **Tolerance:** ±20% **Voltage Range:** 25 Volts and 50 Volts

PERFORMANCE SPECIFICATIONS

Operating Temperature Range:

-25°C to +85°C (-13°F to +185°F)

Leakage Current: I ≤ 0.2CV (measured after 5 minutes of applied rated voltage)

I = Leakage Current (μA)

- C = Nominal Capacitance (µf)
- V = Rated Voltage (V)

Capacitance Tolerance: ±20% (M) measured at +20°C (+68°F), 1kH_Z

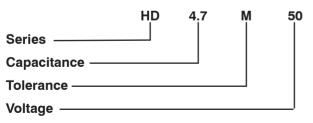
Load Life: 1000 Hrs @ 12V DC, +70°C (+158°F), at specified ripple current

Leakage Current: Initial specified value or less Dissipation Factor: < 200% of specified value Capacitance Change: Within ±15% of initial value

Shelf Life: 500 Hrs @ +85°C (+185°F), no voltage applied

Leakage Current: Initial specified value or less Dissipation Factor: < 200% of specified value Capacitance Change: Within ±15% of initial value

ORDERING INFORMATION



MECHANICAL SPECIFICATIONS

Lead Solderability:

Meets the requirements of MIL-STD 202, Method 208

MECHANICAL SPECIFICATIONS (Cont'd)

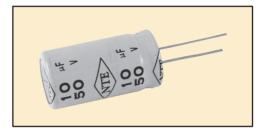
Marking:

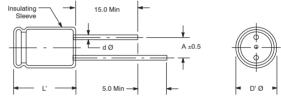
Consists of series type, nominal capacitance, rated voltage, temperature range, anode and/or cathode identification, NTE identification.

Recommended Cleaning Solvents:

Methanol, isopropanol ethanol, isobutanol, petroleum ether, propanol and/or commercial detergents. Halogenated hydrocarbon cleaning agents such as Freon (MF, TF, or TC), trichloroethylene, trichloroethane, or methylchloride are not recommended as they may damage the capacitor.

CASE SIZE AND DIMENSIONS:





HD Series Dimensions:

Diameter (DØ) x Length (L): mm

| Capacitance | 25V and 50V | Ripple Current* | |
|-------------|---------------|---------------------|--|
| (µf) | | (A _{p-p}) | |
| 1.0 | 13.25 x 25.20 | 2.0 | |
| 2.2 | 8.25 x 12.50 | 3.0 | |
| 3.3 | 8.25 x 12.50 | 4.0 | |
| 4.7 | 16.25 x 36.75 | 5.0 | |
| 5.6 | 8.25 x 12.50 | 6.0 | |
| 6.8 | 16.20 x 26.20 | 7.0 | |
| 8.2 | 16.20 x 34.50 | 8.0 | |
| 10.0 | 18.25 x 35.20 | 9.0 | |

Allowable ripple current @ 70°C, 12V DC, and 15.75kHz

HD Mechanical Specs: Dimensions (mm)

| Outside Diameter (DØ) | 12.5 | 16 | 18 |
|-----------------------|------|-----|-----|
| Lead Spacing (A) | 5.0 | 7.5 | 7.5 |
| Lead Wire (d Ø) | 0.6 | 0.8 | 0.8 |

*